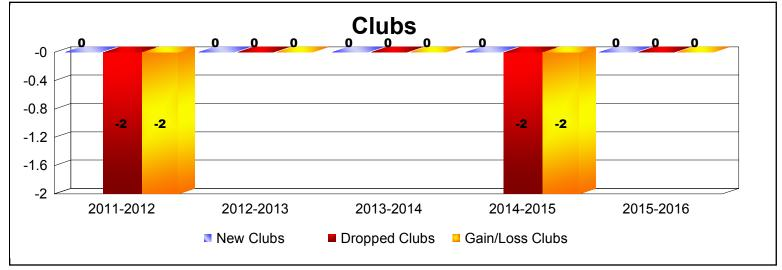
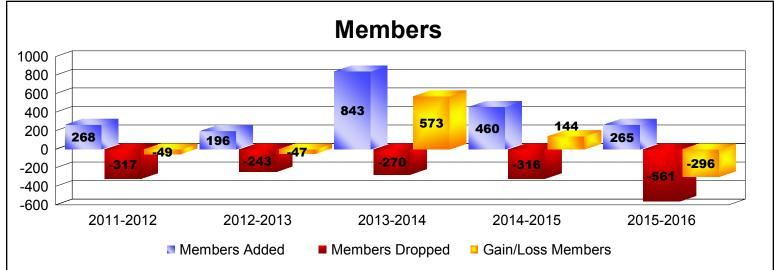
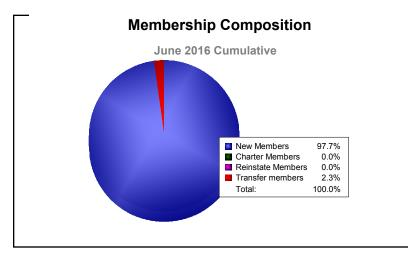
District 334 C

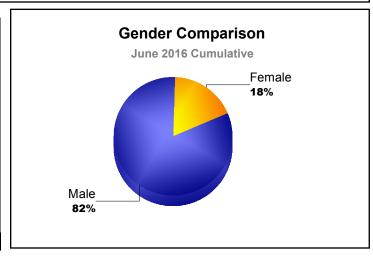
As of June 2016 Cumulative

Year	New Clubs	Dropped Clubs	Gain/ Loss Clubs	New Members	Charter Members	Reinstate Members	Transfer Members	Total Member Added	Total Members Dropped	Gain/ Loss Members
2011-2012	0	-2	-2	264	0	1	3	268	-317	-49
2012-2013	0	0	0	189	0	1	6	196	-243	-47
2013-2014	0	0	0	840	0	2	1	843	-270	573
2014-2015	0	-2	-2	456	0	2	2	460	-316	144
2015-2016	0	0	0	259	0	0	6	265	-561	-296
Average	0	-1	-1	402	0	1	4	406	-341	65









MBR0065 Page 1 of 1 9/15/2016 10:43:49AM